Thank you for downloading!

Thank you so much for downloading this printable! I hope you find it helpful!

These printables are for personal or classroom use only. That means you cannot copy, reproduce, or change any content from the download, except for your own personal, non-commercial use.

- You may not redistribute the contents of my downloads in whole or in part, for any reason.
- Please do not link directly to the PDF online or share this on Dropbox or another shared website.

Make sure to use the most current version of Adobe Reader to avoid any printing problems.

If you have any questions, please email me at angela@teachingmama.org

Clip Art Credit:





Prep:

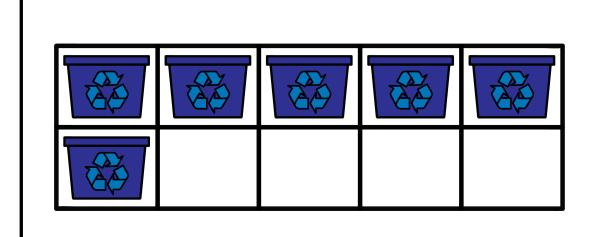
- 1. Print the ten frame cards onto white card stock paper.
- 2. Print the number cards onto colored paper.
- 3. Cut out the cards.

Directions for the Matching Game:

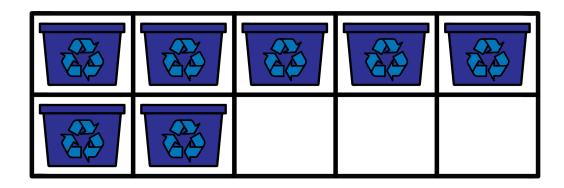
- 1. Mix up the cards and lay them face down.
- 2. Have the first player flip over 2 cards: one of each color. If the ten frame and number matches, the player keeps both cards. If not, they flip the cards back over.
- 3. The second player takes a turn.
- 4. Keep playing until all the cards are taken.
- 5. Count how many cards each player has.
- 6. The winner is the person with the most cards.



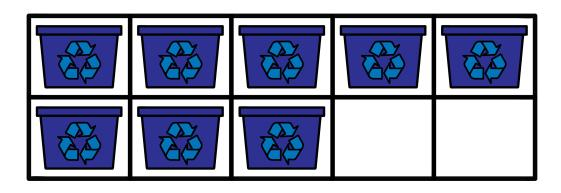




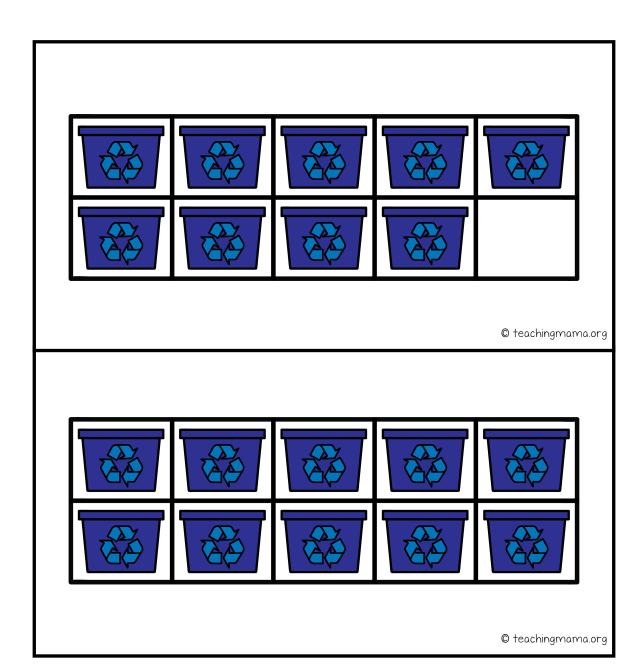
© teachingmama.org





© teachingmama.org

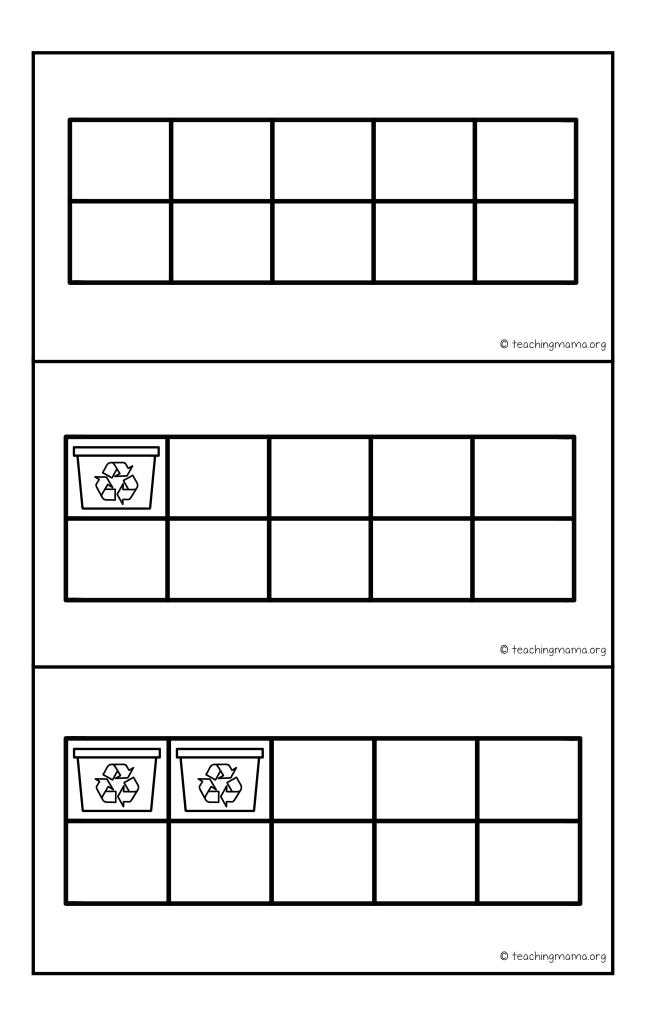


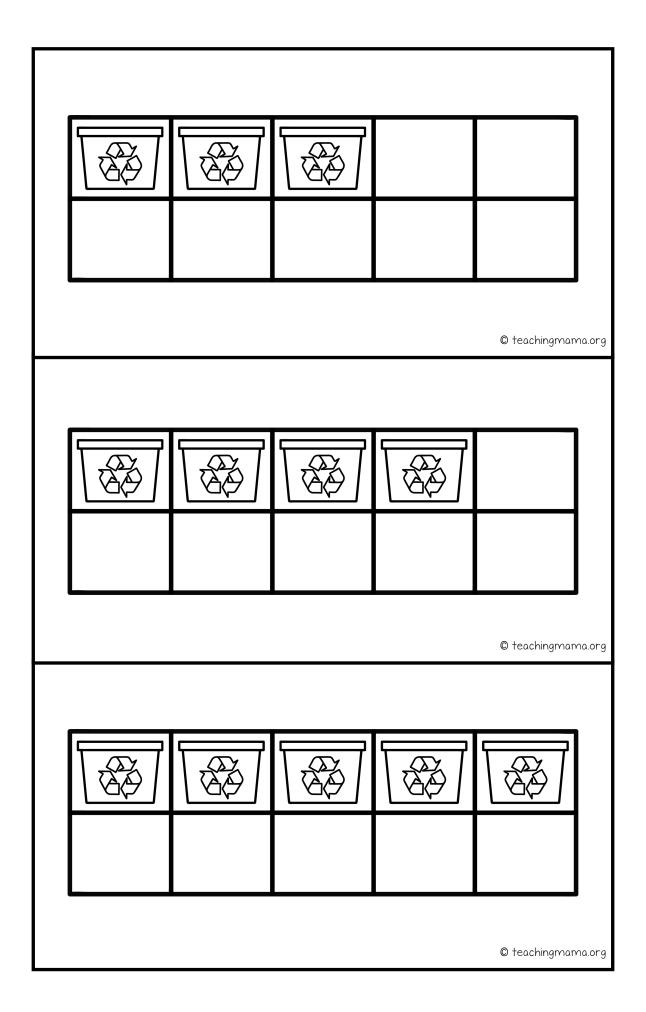
© teachingmama.org

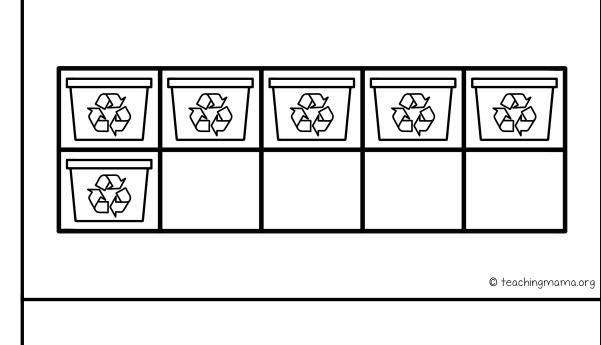


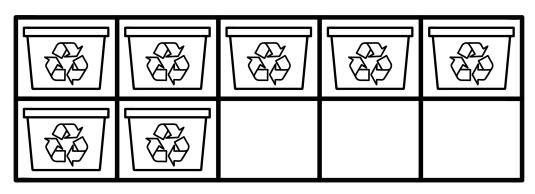




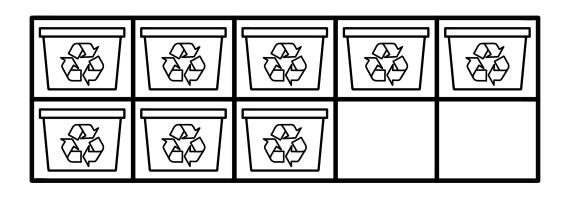








© teachingmama.org



© teachingmama.org

