## Thank you for downloading!

Thank you so much for downloading this printable! I hope you find it helpful!

These printables are for personal or classroom use only. That means you cannot copy in mass quantities, reproduce, or change any content from the download, except for your own personal, non-commercial use.

- You may **not** redistribute the contents of my downloads in whole or in part, for any reason.
- Please do not link directly to the PDF online or share this on Dropbox or another shared website.

Make sure to use the most current version of Adobe Reader to avoid any printing problems. If you have any questions, please email me at <a href="mailto:angela@teachingmama.org">angela@teachingmama.org</a>

-Angela

The clip art was designed by Rainbow Sprinkle Studio.



## Directions:

- 1. Print the pages on card stock paper.
- 2. Cut out each square and mix them up.
- 3. Have the child look at the picture and determine which digraph it ends with. The 3 options are -ng, -tch, and -dge.
- 4. Circle or clip a clothespin to the correct digraph.

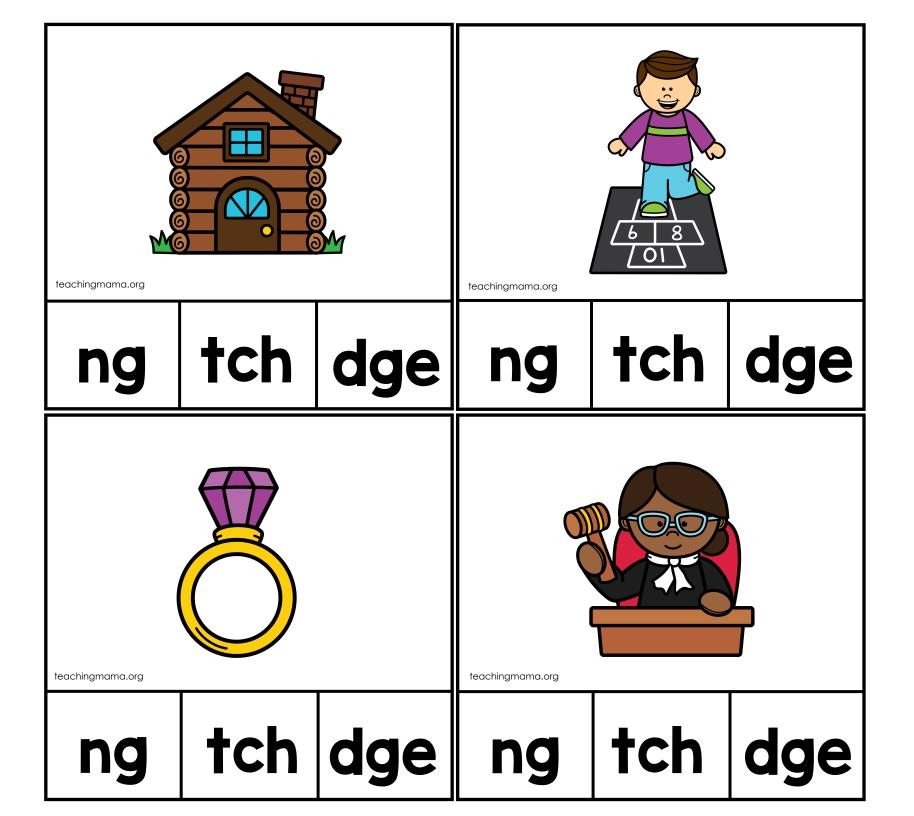
## Word List:


- 1. fang
- 2. badge
- 3. catch
- 4. sling
- 5. edge
- 6. lung
- 7. king
- 8. sling
- 9. match
- 10. fridge
- 11. hatch
- 12. long
- 13. lodge
- 14. hopscotch
- 15. ring
- 16. judge
- 17. sing
- 18. patch
- 19. match
- 20. dodge

teachingmama.org			teachingmama.org		
ng	tch	dge	ng	tch	dge
teachingmama.org			teachingmama.org		
ng	tch	dge	ng	tch	dge

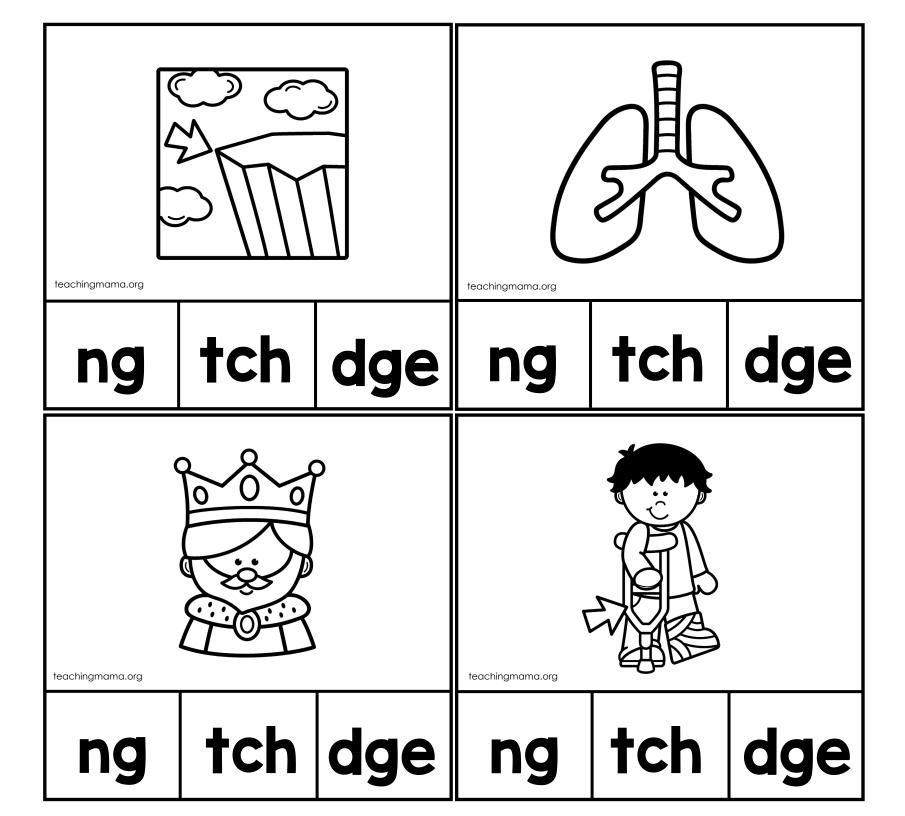
teachingmama.or		teachingmama.org			
ng	tch	dge	ng	tch	dge
teachingmana.org			teachingmama.org		
ng	tch	dge	ng	tch	dge

teachingmama.org			teachingmama.org		
ng	tch	dge	ng	tch	dge
teachingmama.org			teachingmama.org		
ng	tch	dge	ng	tch	dge





teachingmama.org			teachingmama.org		
ng	tch	dge	ng	tch	dge
teachingmama.org			teachingmama.org		
ng	tch	dge	ng	tch	dge



teachingmama.org			teachingmama.org		
ng	tch	dge	ng	tch	dge
teachingmama.org			teachingmama.org		
ng	tch	dge	ng	tch	dge

