Thank you for downloading!

Hi! My name is Angela and I'm the creator behind the decodable reader books! My number one goal is to provide parents and teachers with the tools they need to create a rich early childhood experience for children. I hope you find this printable helpful as you teach your students to read! Check out my <u>scope and sequence</u> to see more about my decodable readers.

A quick reminder of how you can use this printable.

You may...

- use this printable for your own classroom students or your own personal use.
- reference this printable in a blog post, at seminars, and professional development workshops as long as you provide credit to myself as the author and link back to my website.

You may not...

- claim this work as your own, change the files in any way, scrape my clip art images, or attempt to remove the copyright text.
- sell the files or combine them into another file and offer them for free or for a cost anywhere on the Internet.
- make copies of this printable and distribute them to others.

If you have any questions, please email me at angela@teachingmama.org.

Join the Printables Club!



When you join the Printables Club you will find more decodable readers and tons of high-quality printables! Save hours of time with our simple, no-ads website to find resources you can print and use right away with your students! Check out more <u>HERE</u>.

Lesson Plan


Pup in a Rut - Set 1 Book 15

Focus: Short u CVC words (up and ut family)

Before Reading:

- 1. Review the target phonics skill they will be practicing in the decodable reader. In this reader, students will be reading short u CVC words in the -up and -ut family.
- 2. Practice reading letter sounds and words in isolation. Students need to be able to hear the target sounds in the words before they read them. To practice this skill, complete the phonological awareness skill on the following page. Use page 3 to practice spelling the words. (rut, bun, nun)
- 3. Read the high-frequency words (or heart words) they will read in the story. See the next page for this. If your students need more practice with these words, try the following to map the words:
 - 1. Say the word.
 - 2. Tap the sounds in the word with your fingers.
 - 3. Write the letter or letter cluster that spells those sounds.
 - Put a heart over the parts that need to be remembered by heart. Check out <u>this resource</u> for more about heart words.

Example:



- 4. Ask these pre-reading questions to the students:
 - 1. What is the name of this story?
 - 2. What is on the cover?
 - 3. Do you know what a rut is? (teach this word if they don't know what it is)

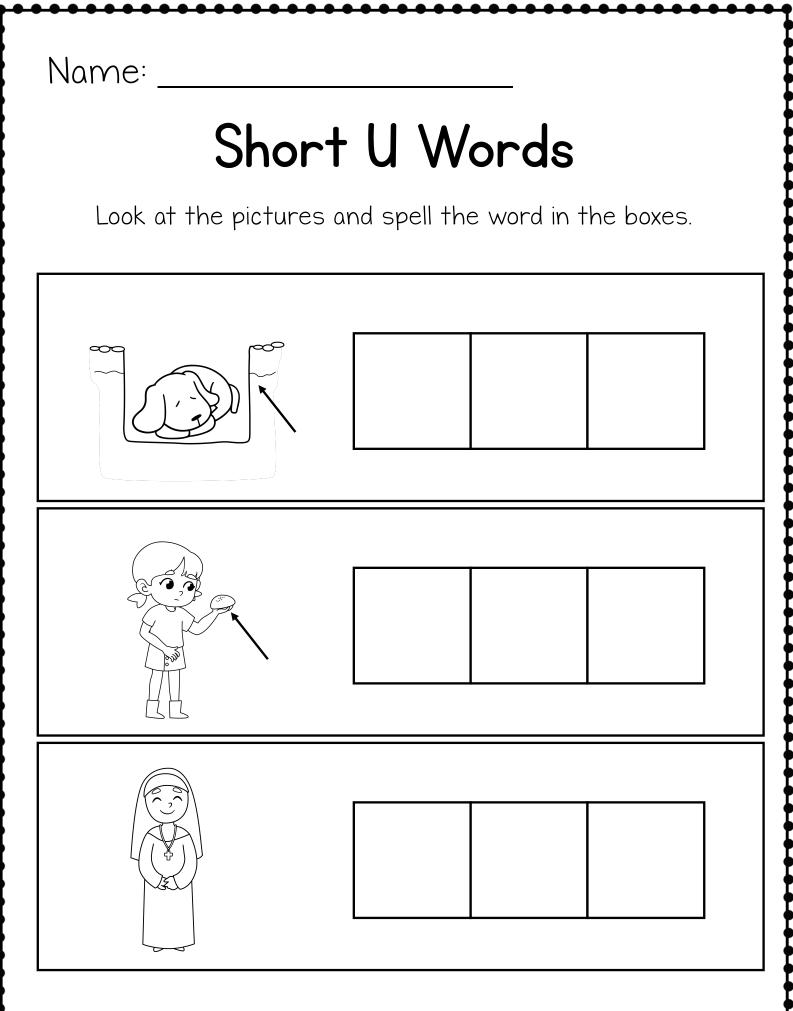


Phonological Awareness

Say the sounds and then read the words and sentence.

I .	p	u	r	С	n				
2.	a	t	0	b	h	S			
3.	pup)	rut	n	ut	nun	bun
Ч.	່ my	,	∵ is) a	↔ th	е		
5.	∵ in		⊖ no		help	o oł	า		
_	. .								

6. Oh no! My pup is in a rut.



© teachingmama.org

Reading:

Choose one or all of the following for reading this book:

- 1. Choral Reading Read the story out loud as a group while observing which students are struggling and what they are struggling with.
- 2. Echo Reading Model fluently reading the text and have the students read the same sentence after. Repeat one page at a time until the book is completed.
- 3. Buddy Reading Partner students together and have them take turn reading pages.
- 4. Whisper Reading Read the story in a whisper read. You can listen to specific students and see if they are struggling or need help.
- 5. Independent Reading Have the students independently read the book.

After Reading:

1. After reading through the text, choose some harder words they struggled with reading and do a mini-lesson on decoding. Only choose 1-2 words for this. If you find there are a lot of words that are hard, then consider just doing half the text instead of the whole text.

2. Talk about the phonics skill you're working on. You can highlight the -am words in the text with a highlighter.


3. Ask comprehension questions to check for understanding.

- 1. Where was the pup stuck?
- 2. Who helped the puppy?
- 3. How did the puppy feel at the end of the story?

4. Retell the story using the printable on the next page.

Retell the Story

Cut out the 4 pictures and glue them in the order.



Book Options:


HALF PAGE:

This option prints two to a page horizontally for ease of turning pages. Simply print, cut the page in half, and staple on the left side.



HALF PAGE DRAW PICTURES


This option is the same as above, but it has a blank space for the student to draw pictures to match the sentences.




SINGLE PAGE FOLDABLE BOOK

This option is the same story but is condensed onto one page. To make the book, just print the page, fold it one time over and then in half to create the book. You do not have to cut or staple the page.





Decodak	ole Words:	High-Frequ	uency Words:
rut	pup	is	in
cup	bun	no	yes
nun	sun	the	a
run	can	help	mγ
• • • • • • • • • • • • • •	•••••		•••••
n a a dak	••••••••••••••••••••••••••••••••••••••		
	ole Words:		iency Words:
Decodak rut	ole Words: pup	High-Freq u is	in
rut	pup	is	in



Oh no! My pup is in a rut.



Oh no! My pup is in a rut.

Can a cup help my pup? No!



Can a cup help my pup? No!





Can a nut help my pup? No!



Can a nut help my pup? No!

Can a bun help my pup? No!



Can a bun help my pup? No!




Can a nun help my pup? Yes!




Can a nun help my pup? Yes!





My pup can run in the sun!




My pup can run in the sun!

jon idnd hw dlay ung o uoj jon idnd hw dlay tun o uoj



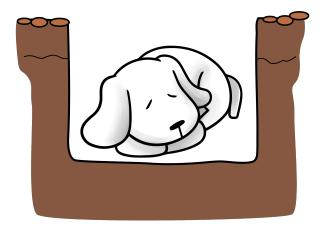
ion jon yong Noj Mu jou yong Yeng Mu bub je ju g






Can a nun help my pup? Yes! My pup can run in the sun!

Pup in a Rut




Name:		
	Short u - book 15	


© teachingmama.org



Decodak	ole Words:	High-Frequ	uency Words:
rut	pup	is	in
cup	bun	no	yes
nun	sun	the	a
run	can	help	mγ
• • • • • • • • • • • • • •	•••••		•••••
n a a dak	••••••••••••••••••••••••••••••••••••••		
	ole Words:		iency Words:
Decodak rut	ole Words: pup	High-Freq u is	in
rut	pup	is	in



Oh no! My pup is in a rut.



Oh no! My pup is in a rut.

Can a cup help my pup? No!



Can a cup help my pup? No!





Can a nut help my pup? No!



Can a nut help my pup? No!

Can a bun help my pup? No!



Can a bun help my pup? No!




Can a nun help my pup? Yes!




Can a nun help my pup? Yes!





My pup can run in the sun!

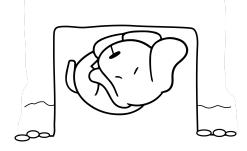


My pup can run in the sun!


jon idnd hw dləy ung o uoj jon idnd hw dləy tnu o uoj




ion jon jon jon Lnt. Can a cnb yelp MY on isi dnd YM jon 40




Pup in a Rut



Can a nun help my pup? Yes! My pup can run in the sun!



Short u - book 15 © teachingmama.org



Decodab	le Words:	High-Frequ	iency Words:
rut	pup	is	in
сир	bun	no	yes
nun	sun	the	۵
run		help	my
	•••••		
Decodab	le Words:	High-Frequ	iency Words:
Decodab rut	le Words: pup	High-Frequ is	in
rut	pup	is	in
rut cup	pup bun	is no	in yes

Oh no! My pup is in a rut.

Oh no! My pup is in a rut.

Can a cup help my pup? No!

Can a cup help my pup? No!

Can a nut help my pup? No!

Can a nut help my pup? No!

Can a bun help my pup? No!

Can a bun help my pup? No!

Can a nun help my pup? Yes!

Can a nun help my pup? Yes!

My pup can run in the sun!

My pup can run in the sun!